



October 26, 2023

The National Stock Exchange of India
LimitedDepartment of Corporate Services/Listing
BSE LimitedExchange Plaza", 5th Floor,
Plot No. C/1, G Block,
Bandra-Kurla Complex, Bandra (East),
Mumbai – 400 051Department of Corporate Services/Listing
BSE LimitedSCRIP Code: 531761

NSE Symbol: APOLLOPIPE

Dear Sir/Madam,

Sub: Earnings presentation and Press Release on Un-audited Financial Results for the guarter and half year ended September 30, 2023

<u>Ref.: Regulation 30 of SEBI (Listing Obligations and Disclosure Requirements)</u> <u>Regulations, 2015 (the "Listing Regulations") read with Schedule III to the Listing</u> <u>Regulations</u>

In terms of Regulation 30 of the Listing Regulations read with Schedule III to the Listing regulations, please find attached Earnings Presentation and Stock Exchange Release respectively made by Apollo Pipes Limited ('Company') on Un-audited Financial Results of the Company for the quarter and half year ended September 30, 2023.

This disclosure along with the enclosures shall be made available on the website of the Company viz. <u>www.apollopies.com.</u>

The Board meeting commenced at 12:30 P.M. and concluded at 01:30 P.M.

Kindly take the same on your records.

Yours Truly For Apollo Pipes Limited

ANKIT SHARMA

Digitally signed by ANKIT SHARMA Date: 2023.10.26 14:49:50 +05'30'

(Ankit Sharma) Company Secretary & Compliance Officer

Encl: A/a

APOLLO PIPES LIMITED

Regd. Office : 37, Hargobind Enclave, Vikas Marg, Delhi-110092, India Corporate Office : A-140, Sector 136, Noida (U.P.) - 201301 Manufacturing Unit : Dadri (U.P.), Sikandrabad (U.P.), Ahmedabad (Gujarat), Tumkur (Karnataka), Raipur (Chhattisgarh) India **Toll Free No.: 1800-121-3737** info@apollopipes.com | www.apollopipes.com | CIN : L65999DL1985PLC022723



1

APOLLO PIPES LTD.

Q2FY24 EARNINGS PRESENTATION

35 Years of accellence

Oct'2023



Safe harbour

Except for the historical information contained herein, statements in this presentation and the subsequent discussions, which include words or phrases such as "will", "aim", "will likely result", "would", "believe", "may", "expect", "will continue", "anticipate", "estimate", "intend", "plan", "contemplate", seek to", "future", "objective", "goal", "likely", "project", "should", "potential", "will pursue", and similar expressions of such expressions may constitute " forward- looking statements". These forward looking statements involve a number of risks, uncertainties and other factors that could cause actual results to differ materially from those suggested by the forward-looking statements. These risks and uncertainties include, but are not limited to our ability to successfully implement our strategy, our growth and expansion plans, obtain regulatory approvals, our provisioning policies, technological changes, investment and business income, cash flow projections, our exposure to market risks as well as other risks. The Company does not undertake any obligation to update forward-looking statements to reflect events or circumstances after the date thereof.





Table of Content



Apollo Pipes Overview



Growth Levers



Macro-Growth Drivers



Future Outlook



5 Year Financial Highlights



Q2FY24 Highlights





Apollo Pipes at a Glance



Among the Top 10 leading PVC pipe manufactures in India



1,36,000 мтра Capacity



5 Manufacturing Plants



700+ Channel Partners



1600+ SKU's



I 5% 5-year Sales Volume CAGR

26% 5-year Revenue CAGR



16% 5-year EBITDA CAGR



Q2FY24 AT A GLANCE

Rs. 249.5 Cr. Revenue 20% YoY increase 4% QoQ decline



Rs. 12.9 Cr PAT (Rs 4.8 Cr loss in Q2FY23) 7% QoQ decline **19,803 MT** Sales Volume 28% YoY increase 7% QoQ decline

Rs.20.2Cr Cash Profit 8x YoY increase 2% QoQ decline

1 R

*ROE/ ROCE has been annualized on H1FY24 basis *Capital Employed for ROCE: Total Assets minus Current Liabilities minus surplus cash

Rs.54Cr Net cash in HIFY24 Rs 9 Cr Net debt in FY23



Rs. 24.1 Cr. EBITDA 8.7x YoY increase 8% QoQ decline

I 5.8% *ROCE 9.5% was in FY23

> 49 days **NWC 56 days was in FY23

9.7% EBITDA Margin 847bps YoY increase 38bps QoQ decline

10.6% *ROE 5.5% was in FY23



Apollo Pipes at a Glance



Agriculture Segment

•Casing pipes •Drip irrigation & •Sprinkler system •Bore well pipes



Water Management Segment

•Hot & cold potable water distribution & transportation •Residential, commercial installations

APOLLO PIPES - KEY FOCUS AREA



Construction Segment

•Sanitation & Sewage pipes •Plumbing Pipes



Oil & Gas Segment

•Conveying edible oils and chemicals & corrosive fluids



Telecom Ducting





Product Portfolio

Diversified Basket of 1,600+ Products

uPVC Piping System



uPVC Pipes & Fittings | uPVC Column Pipes | SWR Drainage Pipes | uPVC Pressure Pipes Well Casing Pipes | Underground Drainage Pipes





PPR-C Pipes & Fittings

CPVC Pipes & Fittings



HDPE Pipes & Sprinkler System

BATH FITTINGS



Faucets |Hand And Head Showers |Health Faucets Cistern | Seat Covers |Allied Products |Bathroom Accessories SOLVENT CEMENT

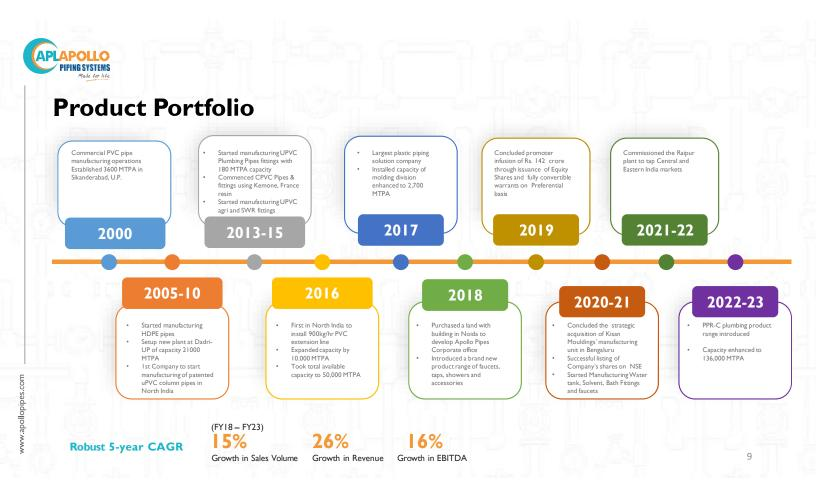
WATER TANKS

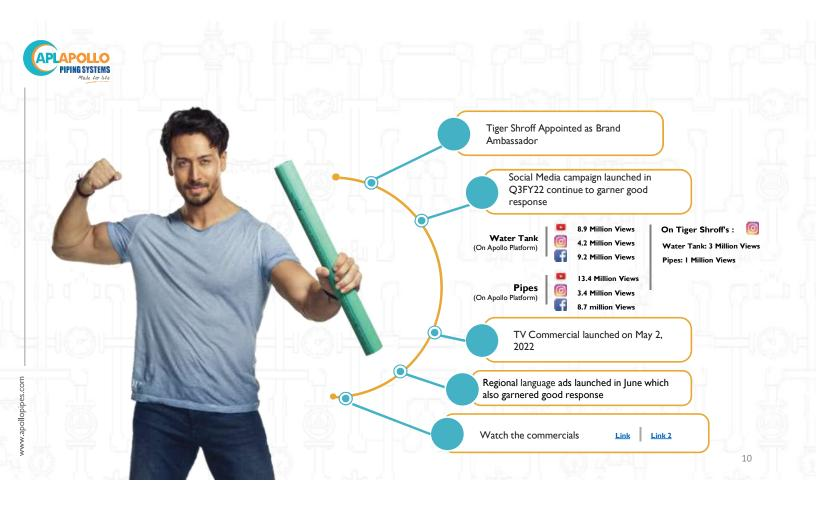


Solvent Cement

Средоворонор Средоворонор

Water Tanks









v.apollopi

Our Environment, Social, Governance and Safety Policy

Cost Savings and Energy conservation are one of the key focus areas for Apollo Pipes

- · Installed rooftop solar plant at Dadri for optimum utilsation of energy
- Evaluating opportunities to install rooftop solar plants at Ahmedabad and Bengaluru in the near future
- Organized various awareness programmes for Shop-floor manpower to ensure optimum utilization of energy across plants
- Complete in-house set-up for re-use of Polymer Waste ensuring nil environmental pollution

Social Welfare of the Society

- Funds and efforts towards Education and Welfare of orphaned and abandoned children and Health Care of the unprivileged
- Associated with Bharat Lok Shiksha Parishad ("BLSP') and FCS Foundation to include scholarship programme for meritorious students who are socially backward and under-privileged
- Effective safety policy and regular safety audits conducted regularly RO and water softening plant facilitating safe consumption of water Regular workshops & training for machine operations / handling & safety
- Mechanized Finished Goods movement Usage of masks and safety gears for plant personnel

Highest standards of corporate governance practices

 Maintains high levels of transparency, accountability in all its interactions with its stakeholders including shareholders, employees, lenders and the government









Strengthening distribution network across India to Augment presence and improve market penetration





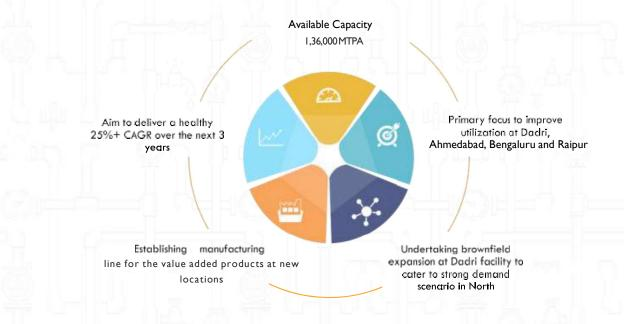
Diversified Product Portfolio with total offerings at 1,600+, Aiming to achieve 2,500+ products to the basket

- Range of products manufactured at the technologically-advanced manufacturing facility at Dadri & Sikandrabad at U.P., Ahmedabad at Gujarat, Tumkur (Banglore) at Karnataka and Raipur at Chattisgarh.
- Successfully added Water Storage Tanks to our product Portfolio
- Launched 'Plastic Faucets, Taps and Showers' in the domestic market to drive higher brand visibility through New Products



www.apollopipes.com

Capacity Expansion to aid long-term growth plan



MACRO GROWTH DRIVERS

APLAPOLLO PIPING SYSTEMS



PVC Pipe Industry

The Indian PVC pipes and fittings market expected to register 15% CAGR during FY22 - FY26

- The domestic plastic pipes industry size at ~ ₹ 350Bn .
- Organized players account for ~70% market share .
- Key features of plastic pipes against other pipes .
 - Lightweight
 - Ease of transportation
 - Longer life span
- Keygrowth drivers:

•

- - Government's push for cleanliness and sanitation to boost water management sector - Increased Building of affordable houses and growing housing demand
 - Requirement for infrastructure for irrigation and water supplies

Demand Segmentation -Domestic Industry

DemandSplit- Domestic Industry





At the Forefront of multiple sector trends

Urban Infrastructure & Construction



- Infrastructure push plumbing and distribution requirements
- Water Management, Waste Management, Water Drainage & Sewerage System
- 'Housing for All' scheme and 'Smart Cities' scheme to drive demand
- Gol targeted construction of 20M and 40M houses in urban and rural areas, by 2022
- One unit in the urban area nearly consumes 200 kg of PVC products
- Rural house consumes ~75kg

Water Management



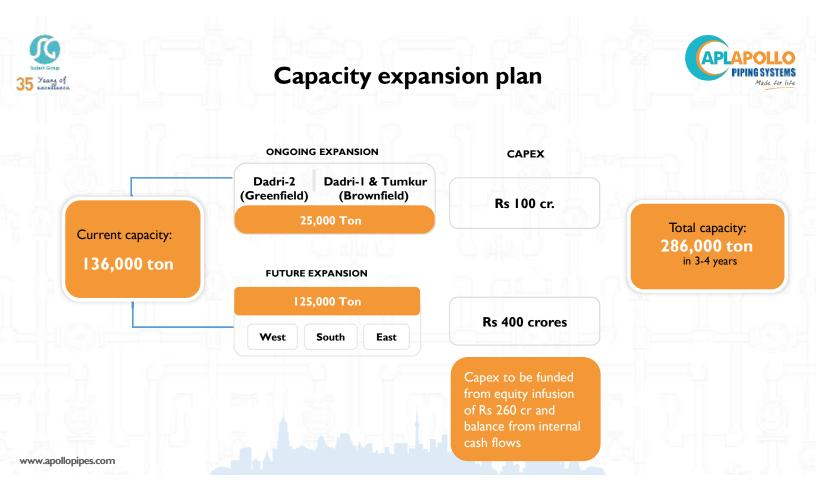
- Rehabilitation of aging pipelines and installation of new pipes in transportation of liquids offers a significant opportunity
- Government focus on providing clean water, clean cities with well-organized plans for sewage removal and efficient transport facilities
- National Rural Drinking Water Mission (NRDWM) to create a safe drinking water program

Agriculture Focus



- Improving irrigation schemes for farmers
- Water Table Depletion increase in bore well activities leading to higher demand of larger diameter pipes
- Increase in land under irrigation for food
 production
- Increasing agriculture focus will have better demand for irrigation and thus demand for PVC pipes







Focus Areas for FY24



Strengthen foothold in Pan India



phase-wise capacity expansion at the existing facilities over the next few quarters



Register solid growth in sales – targeting revenue growth of around 25%+



Penetrate and establish footprint into neighboring markets in Central, Western and Eastern India

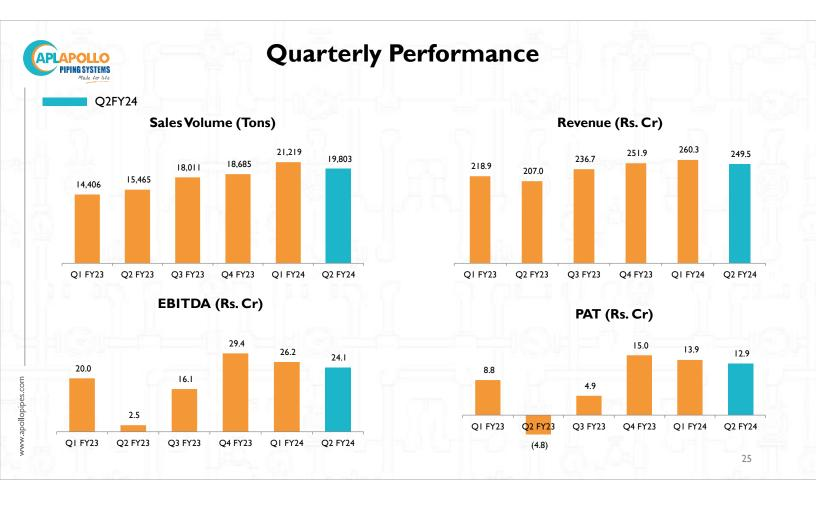


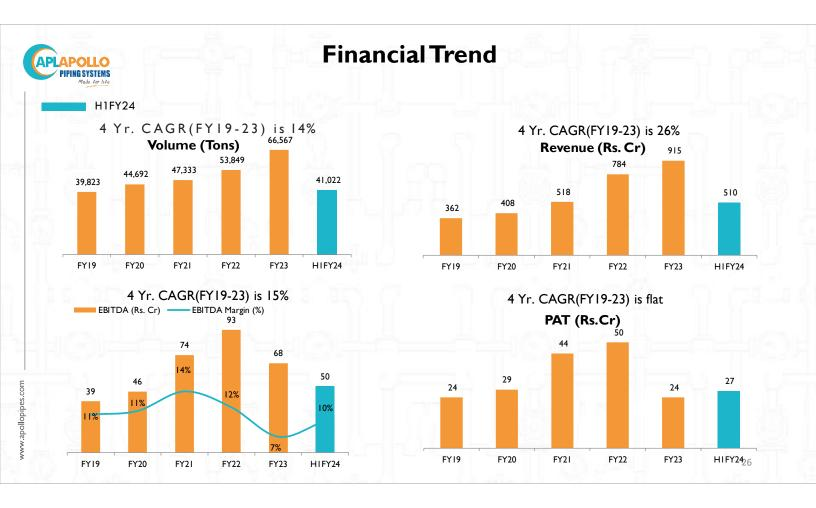
Improve utilization at the existing manufacturing plants at all facilities

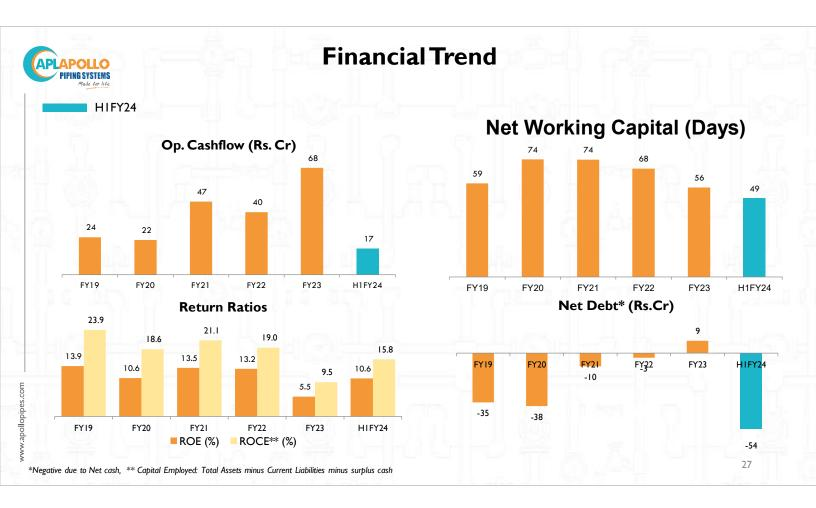


Undertake various brand building exercises and establish stronger brand recall in the established markets of Pan India









Particulars (Rs Cr)	Q2FY23	Q3FY23	Q4FY23	QIFY24	Q2FY2
Sales Volume	15,465	18,011	18,685	21,219	19,80
Total Income From Operations (Net)	207.0	236.7	251.9	260.3	249.
Total Expenditure	204.5	220.6	222.5	234.2	225.
Raw Material expenses	166.8	179.4	181.0	190.4	178.
Employee expense	13.3	14.0	12.4	15.2	16.
Other expenses	24.4	27.1	29.2	28.5	30.
EBITDA	2.5		29.4	26.2	24.
EBITDA margin (%)	1.2%	6.8%	11.7%	10.1%	9.7
Other Income	0.4	0.0	0.7	1.2	16 67.
Finance Costs	2.2	2.1	2.4	1.5	0.
Depreciation and Amortization	7.0	7.4	7.6	6.7	-7.
PBT	-6.3	6.6	20.1	19.2	17.
Tax expense	-1.5	1.7	5.1	5.2	4.
РАТ	-4.8	4.9	15.0	13.9	12.

APLAPOLLO	
PIPING SYSTEMS	
Made for life	

www.apollopipes.com

Balance Sheet and Cash flow Statement

Fe	Balance Sheet - Assets (Rs Cr)	HIFY24	FY23	Cashflow Statement (Rs Cr)	HIFY24	FY23
	Cash & Bank Balance	57	35	EBITDA	50	68
	Receivables	72	66	Change in receivables	-7	5
	Inventories	184	171	Change in Inventory	-14	-39
	Other current assets*	35	59	Change in other WC	-4	49
	Fixed assets (net)	280	277	Tax	-10	-14
	Right to use Assets	9	9	Others/ income	A A H	0
	Investments	52	40	Operating cash flow	17	68
	Other assets/goodwill	33	5	Capex	-16	-71
	Total Assets	721	662	Investments	1	3
	Liabilities (Rs Cr)	HIFY24	FY23	Interest	-2	-9
	Trade payables	128	118	Free cash flow	-1	-8
	Other current liabilities	26	37	Dividend payments	L.H. H.	4
	Debt	2	44	Capital increase	65	C
	Others	7	6	Net change in cash flow	63	-12
	Minority Interest	0	0	Net debt beginning	9	-3
	Shareholders' funds	557	457	Net debt end**	-54	9
	Total Equity & Liabilities	721	662			





www.apollopipes.com



About Us



Apollo Pipes (BSE: 531761; NSE: APOLLOPIPE),

is among the top 10 leading piping solution providing Company in India. Headquartered in Delhi, the Company enjoys strong brand equity in the domestic markets. With more than 3 decades of experience in the Indian Pipe Market, Apollo Pipes holds a strong reputation for high quality products and a an extensive distribution network.

Equipped with state-of-the-art infrastructure, the Company operates large manufacturing facilities at Dadri – UP, Ahmedabad – Gujarat Tumkur – Karnataka, and Raipur- Chhattisgarh with a total capacity of 136,000 MTPA. The multiple and efficient product profile includes over 1,600 product varieties of cPVC, uPVC, and HDPE pipes, PVC taps, fittings, water storage tank and solvent of the highest quality. The products cater to an array of industrial applications such as Agriculture, Water Management, Construction, Infrastructure, and Telecom ducting segments. The Company's extensive distribution network spreads for about 700+ channel partners.



For further information, Please contact:

Ajay Kumar Jain Apollo Pipes Ltd Email: <u>akjain@apollopipes.com</u> +91-120-6587777

www.apollopipes.com



33

THANK YOU

Saturt Grap 35 Years of Excellence